

An Update on Australian Otolith Collection Activities: 2006/07

Clive Stanley Naomi Clear Tom Polacheck

Prepared for the CCSBT 8th Meeting of the Stock Assessment Group and the 12th Meeting of the Extended Scientific Committee 4-8 September, and 10-14 September 2007, Hobart, Australia

Table of Contents

Abstract	. 1
Introduction	. 1
Surface Fishery – Farm Sector	. 1
Tagging operations	
Direct age data for the Australian surface fishery	
Literature Cited	

CCSBT-ESC/0709/11

Abstract

An update on SBT otolith sampling in Australia is presented in order to again report on progress with respect to the CCSBT agreement to maintain regular collection programs and to provide information to assist the Scientific Committee in its task of developing and evaluating sampling designs for otolith collection programs. Three hundred and thirty five otolith samples were collected from the Australian SBT surface fishery during the 2006/2007 season and an additional 100 samples were collected from fish that died during CCSBT tagging operations in Western Australia and South Australia. The fish collected for otolith sampling from the surface fishery cover the full size range of fish caught and thus provide an adequate basis age reading for constructing age/length keys. However, the current sampling protocol does not provide either a fixed number of otoliths from each length class or representative samples of otoliths from all length classes in the fishery, with a still apparent disproportionate number of large fish being sampled.

Introduction

The CCSBT has agreed that all members should institute regular otolith collection programs for their major commercial SBT fisheries. At the CCSBT Workshop held in March 2002 (Anon. 2002a) members provided summaries of their recent otolith collection activities. At the 2003 CCSBT Scientific Committee meeting it was concluded that "otolith sample numbers are not yet adequate for some fishery components to provide reliable age-length keys" and encouraged "members to prepare and submit initial draft proposals on objectives and sampling design for otolith collection programs to the next SC meeting". The current paper, as in previous years (Polacheck and Davis 2002, Stanley and Polacheck 2003, Stanley and Polacheck 2004, Stanley and Polacheck 2005, Stanley and Polacheck 2006), provides an update on SBT otolith sampling in Australia. The collection positions for this year's samples are illustrated in Figure 1.

Surface Fishery – Farm Sector

SBT farming possesses a challenge for developing an otolith sampling scheme from the surface fishery sector. The problem is that fish can grow significantly between their time of capture in the wild and the time when they are harvested after having been retained in farms. It is also important to note that the period when fish for farming are captured corresponds to a season when juvenile SBT are growing rapidly. Thus, otoliths collected from fish at the time of harvest would not provide a reliable basis for developing age/length keys for this farm sector. To overcome these problems, Australia has developed a sampling program based on fish that die either during towing operations or during the first two weeks after fish are transferred from towing cage into farm cages.

The current protocol requires that all farm operators provide a sample of 10 fish that have died either in towing operations or within the first weeks after fish have been transferred to stationary farm cages. A contracted company, Protec Marine, measures the length of each fish and extracts the otoliths from such mortalities. The otoliths and length data are sent to CSIRO for archiving. There are between 30 and 40 tow cages a year, which means that a total of 300- 400 otoliths should be collected from this sector each year.

For the 2007 season, 335 otolith sets were collected from 33 tow cages (Table 1). Apart from the first collection season in 2000 the original intention of collecting samples from pretransfer mortalities has not functioned. The reason for this has been the same each year – the lack of freezer facilities on the tow vessels. An alternative method of storing post transfer mortalities in freezers for subsequent otolith sampling has thus been adopted.

	Number of	Average number	Percentage sampled
Sample year	otoliths collected	sampled per cage	post transfer
2000	360	10.0	58.9
2001	285	7.9	93.7
2002	184	4.6	100
2003	360	9.7	97.2
2004	360	10.0	100
2005	360	10.0	100
2006	342	9.5	96.5
2007	335	10.2	100

Table 1: Details of otoliths collected from Port Lincoln

Of the 335 pairs of otolith collected 77.3 % were removed without damage. For previous years the corresponding figures were 77.2%, 87.8% and 84.5%. It is impossible to continually extract undamaged otoliths, and these figures are highly satisfactory.

The length frequency distribution for the otolith-sampled fish in 2007 again shows a difference when compared to samples taken from the tow cages for size sampling (Figure 2). Similar differences are also apparent in the samples from previous years as reported previously (Polacheck and Davis 2002, Stanley and Polacheck 2003, Stanley and Polacheck 2004, Stanley and Polacheck 2005, Stanley and Polacheck 2006). Similar to last year fish less than 10 kg were included in the tow cage samples and the mortalities from which otoliths were sampled. Also similar to last year there were no fish larger than about 145 cm sampled during otolith collection activities (Figure 3) and the largest fish from the tow cage sampling was about 15 cm less than this.

As mentioned previously the current sampling protocol does not provide either a fixed number of otoliths from each length class or representative samples of otoliths from all length classes in the fishery with an apparent disproportionate number of large fish. This could be the result of selection biases by the fishermen in their choice of dead fish to retain for otolith sampling or it could be due to size related differences in towing and early farming related mortality rates. However, the fish sampled for otolith collection cover the full size range of fish going into farms and thus provide an adequate basis for the construction of age/length keys. At present otoliths for ageing are selected from the archives based on fish length, stratified by 1 cm length classes, and age length keys have been prepared for a number of years for the Australian surface fishery. It is planned to re-assess soon the sample sizes needed for the construction of age length keys.

Tagging operations

As in past, we have availed ourselves of the opportunity provided by the present CCSBT tagging program to increase the collection of otoliths from fish in Australian waters. One hundred samples were obtained from the south west of Western Australia (59) and the South Australian fishery (41) (Fig 4). In some previous years tagging off the east coast of NSW has provided samples from a number of very large fish but this wasn't possible during the past season. All otoliths collected during tagging operations can potentially augment the information from the surface fishery for constructing age-length keys. In addition, they can provide important information for estimating the age distribution of fish at the time of tagging and examining spatial patterns of size and growth.

Direct age data for the Australian surface fishery

At last years CCSBT-ESC meeting, it was agreed that direct age data must be provided by each country for at least the 2004 calendar year, during the 2007 data exchange. Australia has provided direct age data for its surface fishery for four fishing seasons (2001-02 to 2004-05) (see Basson et al., 2005; Farley, 2006) which included the 2004 calendar year. Thus additional direct ageing work was not carried out this year. However, it is anticipated that direct age data for two additional fishing seasons (2005-06 and 2006-07) will be provided in 2008, and then age estimates for each season will be provided annually.

Literature Cited

- Anon. 2001.Report of the CPUE Modelling Workshop. CCSBT. Tokyo, Japan. 5 March 2002.
- Anon. 2002. Report of the seventh meeting of the Scientific Committee. CCSBT. 9-11 September, 2002. Canberra, Australia.
- Basson, M., Bravington, M., Peel, S. and Farley, J. 2005. Estimates of proportions at age in the Australian surface fishery catch from otolith ageing and size frequency data. CCSBT-ESC/0509/19.
- Farley, J. 2006. Estimates of proportions at age in the Australian surface fishery catch from otolith ageing and size frequency data. CCSBT-ESC/0609/13.
- Polacheck, T. and T. Davis. 2002. Summary of SBT otolith sampling from the Indonesian longline and Australian surface fisheries. CCSBT-CPUE/0203/11.
- Stanley, C. and Polacheck, T. 2003. An update on Australian Otolith Collection Activities: 2002/03. CCSBT-ESC/0309/21.
- Stanley, C. and Polacheck, T. 2004. An update on Australian Otolith Collection Activities: 2003/04. CCSBT-ESC/0409/13.
- Stanley, C. and Polacheck, T. 2005. An update on Australian Otolith Collection Activities: 2004/05. CCSBT-ESC/0509/18.
- Stanley, C. and Polacheck, T. 2006. An update on Australian Otolith Collection Activities: 2005/06. CCSBT-ESC/0609/12.

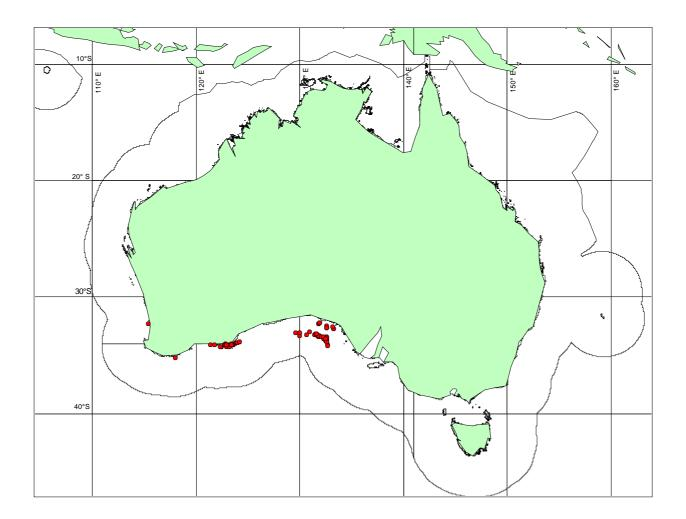


Fig.1. Catch positions of SBT from which otoliths were collected during 2006-2007 (N = 81).

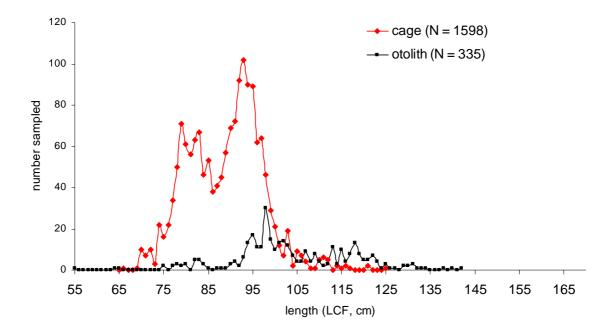


Fig 2. Comparison of otolith and cage samples length-frequency distributions, 2007

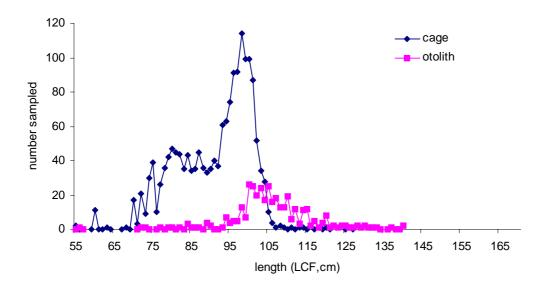


Fig 3. Comparison of otolith and cage samples length-frequency distributions, 2006

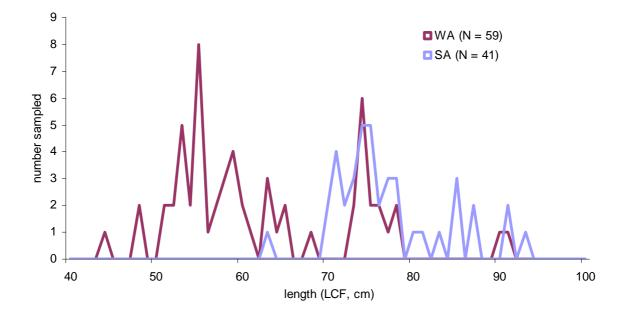


Fig. 4. Length frequency distributions of otoliths collected during tagging operations, 2007.