Korean SBT otolith and ovary collection activities in 2017

Doo Nam KIM, Sung Il LEE, Mi Kyung LEE and Jeong Eun KU

National Institute of Fisheries Science (NIFS) 216 Gijanghaean-ro, Gijang-eup, Gijang-gun, Busan 46083, Republic of Korea

ABSTRACT

To investigate the age and growth of southern bluefin tuna (SBT) we collected 146 otolith samples in 2017, totally 444 otoliths since 2015. The relationship between fork length and total weight was $TW = 2E-05 \times FL^{2.9844}$ (R² = 0.9281). The von Bertalanffy growth's parameters estimated were $L_{\infty} = 178.0$ cm, K = 0.173/year, t₀ = -1.829 years. In addition, we have collected 297 gonad samples of SBT since 2015, and are analyzing the gonadosomatic index (GSI), maturity stages, fecundity, etc.

1. Sampling activities of otolith and ovary and its process

Since 2015 a total of 444 otoliths of SBT have been collected by Korean scientific observer program (Fig. 1). The fork length and weight were measured onboard for each specimen by sex, and the age was determined from annuli in otolith, based on the CCSBT manual (CCSBT, 2002). We analyzed the relationship between fork length (FL) and total weight (TW), and estimated the von Bertalanffy growth equation (1938).

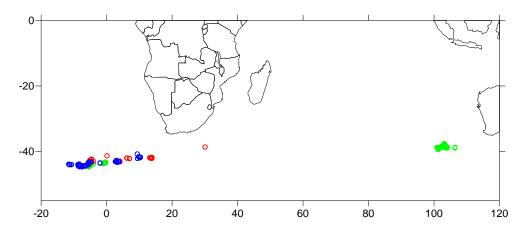


Fig. 1. Map showing the sampling area of SBT otoliths collected by Korean scientific observer program during 2015-2017 (green : 2015, red : 2016, blue : 2017).

In addition, a total of 297 ovaries of SBT has been collected by observers since 2015 and has been analyzing. Currently, we are analyzing SBT samples of ovaries in 2017, but the condition of the tissue is not good and we are in the process of finalizing it with the results for the last two years. In 2019, the results will be summarized and presented as a preliminary report.

2. Analysis of age and growth using otolith

The SBT otolith samples were collected from April to September during 2015-2017. The length distributions collected for analyzing age of SBT are shown in Table 1. The length ranged from 66 cm to 178 cm with a mean of 134.6 cm in fork length (FL).

Table 1. Length distributions of SBT collected by Korean observer programs

(a) 2015-2017

| | Area 8 | | | Area 9 | | | Total | | |
|-------|---------|----------|---------|---------|----------|---------|---------|----------|---------|
| Month | No. | Range of | Mean | No. | Range of | Mean | No. | Range of | Mean |
| | samples | FL (cm) | FL (cm) | samples | FL (cm) | FL (cm) | samples | FL (cm) | FL (cm) |
| Apr | | | | 65 | 126-165 | 143.5 | 65 | 126-165 | 143.5 |
| May | | | | 77 | 97-174 | 142.6 | 77 | 97-174 | 142.6 |
| Jun | | | | 117 | 95-163 | 134.2 | 117 | 95-163 | 134.2 |
| Jul | | | | 76 | 107-168 | 127.6 | 76 | 107-168 | 127.6 |
| Aug | 68 | 66-178 | 127.6 | 9 | 109-127 | 115.4 | 77 | 66-178 | 126.2 |
| Sep | 32 | 86-168 | 135.2 | | | | 32 | 86-168 | 135.2 |
| Total | 100 | 66-178 | 130.0 | 344 | 95-174 | 135.9 | 444 | 66-178 | 134.6 |

(b) 2017

| | Area 8 | | | Area 9 | | | Total | | |
|-------|---------|----------|---------|---------|----------|---------|---------|----------|---------|
| Month | No. | Range of | Mean | No. | Range of | Mean | No. | Range of | Mean |
| _ | samples | FL (cm) | FL (cm) | samples | FL (cm) | FL (cm) | samples | FL (cm) | FL (cm) |
| Apr | | | | 20 | 135-160 | 143.5 | 20 | 135-160 | 143.5 |
| May | | | | 46 | 97-168 | 142.7 | 46 | 97-168 | 142.7 |
| Jun | | | | 54 | 95-155 | 140.6 | 54 | 95-155 | 140.6 |
| Jul | | | | 20 | 107-146 | 127.8 | 20 | 107-146 | 127.8 |
| Aug | | | | 6 | 112-127 | 117.8 | 6 | 112-127 | 117.8 |
| Total | | | | 146 | 95-168 | 139.0 | 146 | 95-168 | 139.0 |

(ESC Agenda item 8.1)

The relationship between fork length and total weight is shown in Fig. 2, which was TW = $2E-05 \times FL^{2.9844}$ (R² = 0.9281).

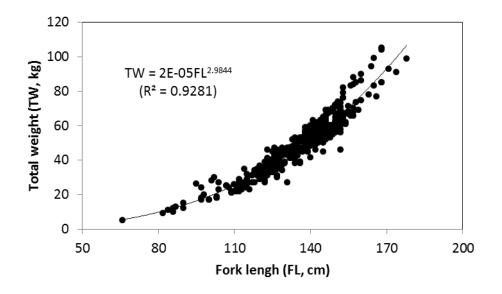


Fig. 2. Relationship between fork length and total weight of SBT collected during 2015-2017.

The von Bertalanffy's growth parameters estimated by a non-linear method were $L_{\infty} = 178.0$ cm, K = 0.173/year, t₀ = -1.829 years (Fig. 3).

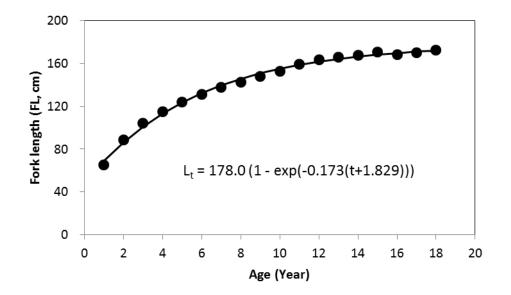


Fig. 3. The von Bertalanffy growth curve of SBT.

REFERENCES

- Bertalanffy, L. von. 1938. A quantitative theory of organic growth (Inquiries on growth laws. II). Human Biology, 10(2), 181-213.
- CCSBT. 2002. A manual for age determination of southern bluefin tuna *Thunnus maccoyii* Otolith sampling, preparation and interpretation. The Direct Age Estimation Workshop of the CCSBT. 11-14 June, 2002. Queenscliff, Australia, 39pp.